

# Little Missiondries coloring Book

A CAN YOU COLOR?™

Each coloring page shows a scene from a kids Mission Spotlight video.

These are based on true stories and produced by Adventist Mission just for kids!

We hope you have fun coloring the pictures and watching the videos featured in this book. And while you are enjoying these activities, you will be learning important life lessons on how to treat other people, and how to let them know about the love of Jesus.


Look on each page for the bit.ly link to watch the video.

Copyright © 2022 General Conference Corporation of Seventh-day Adventists






### God's Miracle with Rice and Beans






## from Bullied to Blessed





# The Adventist Dog





# No Birthday Cake






### The Boy Who Grew a Church






# The Power of One Baptism






# Jesus Stopped the Big Fight






# No Time for Toys






### Be Generous






# Discipling a Dentist






# Smiles & Songs





### The Last Invitation





## Hello, Goodbye, I Love You





### Because of Pathfinder Sabbath



### If you enjoyed coloring in these mission pictures, you'll love your next coloring activity:

### MAKE YOUR VERY OWN MISSION BANK TO COLLECT MONEY FOR JESUS!

Please ask your parent or teacher to help you. See back page for details.



Got any comments or questions about this coloring book?

Send them to questions@adventistmission.org

# TEACH HER THE VALUE OF GIVING

# in 5 quick steps.

Your child will have fun while learning the importance of giving to Jesus.

of generosity and giving to missions. Each quarter, your child will enjoy an interactive project that is both sacred and fun. Here's how: When you make it fun, it becomes easy to introduce your child to the concept



- Download and print
  the latest Mission Offering
  Bank coloring page from
  AdventistMission.org/
- Cut trim the edges using scissors.

mission-offering-bank.

- **Color** ask your child to use some fun colors to do the coloring-in.
- Wrap the finished coloring page around a tin can or similar container, using sticky tape (be sure there are no sharp edges).
- to place their dollars and pennies into the can.

When the can is full, help your child count the money, and then write and mail a check to Adventist Mission.

Office of Adventist Mission General Conference of Seventh-day Adventists 12501 Old Columbia Pike Silver Spring, MD 20904 USA

